Name:	Date:	
-------	-------	--

Science Assessment Year 1: Everyday Materials



1. Draw a line to match each object with the material they are made from.

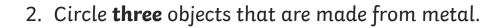


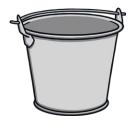
plastic

fabric

metal

wood















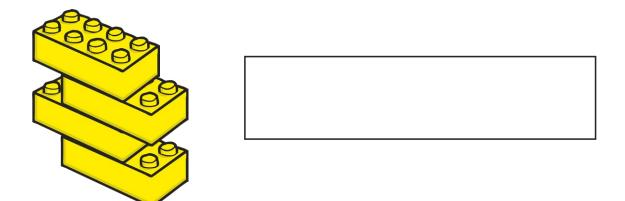








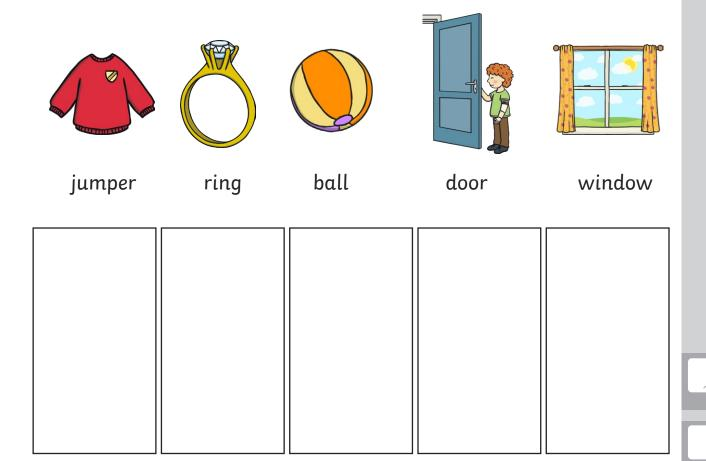
3. What material are these made of?



4. Look at these five materials.

wood metal plastic fabric glass

Choose which material you would use for the following objects.







5. Place these materials correctly in the venn diagram.



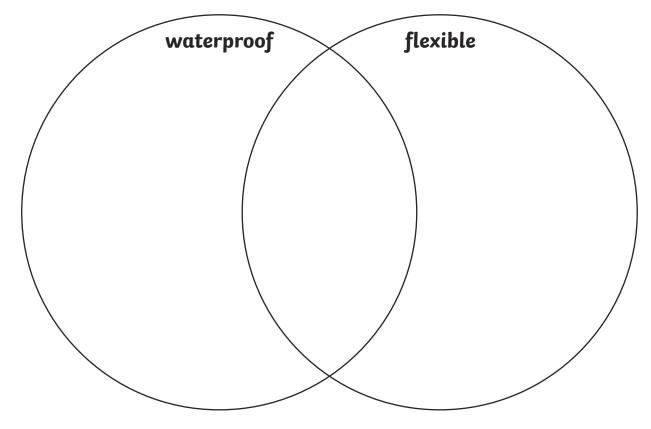








plastic bag glass bottle fabric dress ceramic mug metal bridge



6. Look at the venn diagram above. Which material do you think would be best to make a winter hat?

•	3			







Explain your choice



7. Match the different materials with their properties. absorbent cushion flexible sponge hard rock soft rubber band 8. Complete the following table. false true plastic is waterproof glass is not flexible metal is hard metal is transparent

Total for this page

9.	Explain the	meaning	of the	following	properties.
----	-------------	---------	--------	-----------	-------------

transparent _____

smooth _____

opaque

10. Join each object to one made from the same material.











